

Aluminum electrolytic capacitors

Single-ended capacitors

 Series/Type:
 B41851, B43851

 Date:
 December 2006

© EPCOS AG 2007. Reproduction, publication and dissemination of this publication, enclosures hereto and the information contained therein without EPCOS' prior express consent is prohibited.

Single-ended capacitors

Standard series - 105 °C

General-purpose grade capacitors

Applications

- General-purpose applications in the entertainment industry
- Semi-professional to professional application range
- For filtering, coupling and pulse circuits
- Switched-mode power supplies

Features

- Compact dimensions
- High CV product, i.e. very compact

Construction

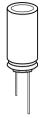
- Radial leads
- Charge-discharge proof, polar
- Aluminum case with insulating sleeve
- Minus pole marking on the insulating sleeve
- Case with safety vent from diameter 6.3 mm

Delivery mode

Terminal configurations and packing:

- Bulk
- Taped, Ammo pack
- Cut
- Kinked
- PAPR (protection against polarity reversal): crimped leads, J leads, bent leads

Refer to chapter "Single-ended capacitors – Taping, packing and lead configurations" for further details and ordering example.



EPCOS

B41851, B43851



B41851, B43851

Specifications and characteristics in brief

	DIAOFA					D 400					
Series	B41851					B438	-				
Rated voltage V _R		00 V DC					450	V DC			
Surge voltage Vs	1.15 • \					$1.1 \cdot V_R$					
Rated capacitance C _R	0.1 1	0000 µF				0.47	560) μF			
Capacitance tolerance	±20%	È M				±20%	6 ≙ M				
Dissipation factor tan δ (20 °C, 120 Hz)	For cap 1000 µl	acitance =.	highe	r than	1000	µF ad	d 0.02	2 for e	very ir	ncreas	e of
	V _R (V D	C)	6.3	10	16	25	35	50	63	100	160 450
	$tan \delta$ (n	nax.)	0.28	0.24	0.20	0.16	0.14	0.12	0.12	0.10	0.20
Leakage current I _{leak} (20 °C, 5 min)		$I_{\text{leak}} = 0.01 \mu A \cdot \left(\frac{C_R}{\mu F} \cdot \frac{V_R}{V}\right)$ or 3 μA , whichever is greater				l _{leak}	= 0.03	βµΑ∙	(C _R µF	$\left(\frac{V_R}{V}\right) +$	· 15 µA
Self-inductance ESL	$\begin{array}{c c c c c c c c c c c c c c c c c c c $			12.5	16		18		20 25		
	ESL (nH) 15 20				26		34		40		
Useful life											
105 °C, V _R , I _{AC,R}	> 2000	h				> 30	00 h				
40 °C, V _R , 1.8 · I _{AC,R}	> 2500	00 h				-					
40 °C, V _R , 2.1 · I _{AC,R}	-					> 25	0000 ł	۱			
Requirements	$\Delta C/C$	≤±45%	of init	ial val	ue	1					
	tan δ	≤ 3 time	es initia	al spe	cified	limit					
	I _{leak}	\leq initial	specif	ied lin	nit						
Voltage endurance test											
105 °C, V _R	1000 h					1000	h				
Post test requirements	$\Delta C/C$	≤±30%	of init	ial val	ue						
	tan δ	\leq 2 time	es initia	al spe	cified	limit					
	I _{leak}	\leq initial	specif	ied lin	nit						
Vibration resistance test	To IEC Displac acceler	To IEC 60068-2-6, test Fc: Displacement amplitude 0.75 mm, frequency range 10 2000 Hz, acceleration max. 20 g , duration 3×2 h. Capacitor rigidly clamped by the aluminum case.									
IEC climatic category	To IEC $V_R \le 25$ $V_R \ge 35$	60068-1 0 V: 40/1 0 V: 25/1	05/56	(-40	°C/+1	05 °C	/56 da	iys da	•		,
Sectional specification	IEC 603	384-4									



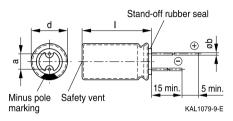


Standard series - 105 °C

Dimensional drawings

With stand-off rubber seal

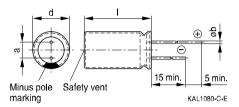
Diameters (mm): 6.3, 8, 10, 12.5, 16, 18, 22, 25



Safety vent for diameter \geq 6.3 mm.

With flat rubber seal

Diameters (mm): 5, 8, 20



Dimensions (mm)			Approx. weight
d +0.5	1	a ±0.5	b	g
5	11 +1.0	2.0	0.50 ±0.05	0.5
6.3	11 +1.0	2.5	0.50 ±0.05	0.7
8	11.5 +1.5	3.5	0.60 ±0.05	1.0
10	12.5 +1.0	5.0	0.60 ±0.05	1.6
10	16 +1.0	5.0	0.60 ±0.05	1.9
10	20 +2.0	5.0	0.60 ±0.05	2.6
12.5	20 +2.0	5.0	0.60 ±0.05	3.6
12.5	25 +2.0	5.0	0.60 ±0.05	4.5
16	20 +2.0	7.5	0.80 ±0.05	5.5
16	25 +2.0	7.5	0.80 ±0.05	7.5
16	31.5 +2.0	7.5	0.80 ±0.05	7.8
18	31.5 +2.0	7.5	0.80 ±0.1	11.0
18	35 +2.0	7.5	0.80 ±0.1	13.0
18	40 +2.0	7.5	0.80 ±0.1	16.0
20	30 +2.0	10.0	1.0 ±0.1	14.0
20	35 +2.0	10.0	1.0 ±0.1	18.0
20	40 +2.0	10.0	1.0 ±0.1	20.0
22	35 +2.0	10.0	1.0 ±0.1	21.0
22	40 +2.0	10.0	1.0 ±0.1	23.0
25	40 +2.0	12.5	1.0 ±0.1	25.0

Dimensions and weights



B41851

Overview of available types - B41851

Other voltage and capacitance ratings are available upon request.

V _R (V DC)	6.3	10	16	25
	Case dimensions	d × l (mm)		
C _R (μF)				
47				5 ×11
68			5 × 11	
100		5 × 11	5 × 11	6.3 × 11
150		6.3×11	6.3×11	6.3×11
220	6.3×11	6.3×11	6.3×11	8 × 11.5
270	6.3×11	6.3×11	8 × 11.5	8 × 11.5
330	6.3×11	8 × 11.5	8 × 11.5	8 × 11.5
				10 × 12.5
470	8 × 11.5	8 × 11.5	8 × 11.5	10 × 12.5
560	8 ×11.5	8 × 11.5	10 × 12.5	10 × 16
680	10 × 12.5	10 × 12.5	10 × 12.5	10 × 16
1000	10 × 12.5	10 × 12.5	10 × 16	10 × 20
1500	10 ×16	10 × 20	10 × 20	12.5 imes 20
2200	10 ×20	10 × 20	12.5 × 20	12.5 × 25
3300	10 × 20	12.5 × 25	12.5 × 25	16 × 25
			16 × 25	
4700	12.5×25	16 × 20	16 × 25	16 × 31.5
6800		16 × 25	16 × 31.5	18 × 35
			18 × 31.5	
8200		16 × 31.5	18 × 31.5	18 × 40
10000		18 × 31.5	18 × 35	20 × 40



B41851

Standard series - 105 °C

V _R (V DC)	35	50	63	100
	Case dimensions	s d × l (mm)		·
C _R (μF)				
0.10				5 × 11
0.22				5 ×11
0.33				5 ×11
0.47				5 ×11
0.68				5 × 11
1.0		5 × 11		5 × 11
1.5				5 ×11
2.2		5 ×11		5 ×11
3.3		5 ×11		5 ×11
4.7		5 ×11		5 ×11
6.8			5 ×11	
10		5 × 11	5 ×11	6.3×11
22		5 ×11	5 ×11	8 × 11.5
			6.3×11	
33	5 × 11	6.3×11	6.3×11	10 × 12.5
47	5 ×11	6.3×11	6.3×11	10 × 12.5
			8 × 11.5	
68	6.3×11	6.3×11	8 × 11.5	10 × 16
100	6.3×11	8 × 11.5	8 × 11.5	10 ×20
150	8 × 11.5	8 × 11.5	10 × 12.5	12.5 × 25
220	8 × 11.5	10 × 12.5	10 × 16	12.5 × 25
270	10 × 12.5	10 × 16	10 × 20	16 × 25
330	10 × 12.5	10 × 16	10 × 20	16 × 25
470	10 ×16	10 ×20	12.5×20	16 × 31.5
			12.5×25	
560	10 ×20	12.5 × 20	12.5×25	16 × 31.5
680	10 ×20	12.5 × 20	16 × 20	18 ×40
1000	12.5×20	12.5×25	16 × 25	20 × 40
			16 × 31.5	
1500	16 × 20	16 × 25	18 × 31.5	
2200	16 × 25	16 × 31.5	18 × 35	
		18 × 35	18 × 40	
3300	16 × 31.5	18 × 35	20 × 40	
4700	18 × 35	20 × 40	25 × 40	
6800	18 ×40			



B43851

Overview of available types - B43851

Other voltage and capacitance ratings are available upon request.

V _R (V DC)	160	200	250	350	400	450
	Case dimens	sions $d imes I$ (mm	ו)			
C _R (μF)						
0.47	6.3×11	6.3×11	6.3×11	6.3×11		
0.68	6.3 × 11	6.3×11	6.3 × 11	6.3×11		
1.0	6.3 × 11	6.3×11	6.3 × 11	6.3×11		
1.5	6.3×11	6.3×11	6.3×11	8 ×11.5		
2.2	6.3 × 11	6.3×11	6.3 × 11	8 ×11.5	10 × 12.5	10 × 12.5
3.3	6.3 × 11	6.3×11	8 × 11.5	10 × 12.5	10 × 12.5	10 × 16
4.7	6.3 × 11	8 × 11.5	8 × 11.5	10 × 12.5	10 × 16	10 × 16 10 × 20
6.8	8 × 11.5	10 × 12.5	10 × 12.5	10 × 16	10 ×16	10 × 20
10	8 × 11.5	10 × 12.5	10 × 12.5 10 × 16	10 × 20	10 × 20	10 × 20 12.5 × 25
22	10 × 12.5 10 × 16	10 × 16 10 × 20	10 × 20	12.5 × 25	12.5 × 25	12.5 × 25 16 × 25
33	10 × 16 10 × 20	10 × 20	12.5 × 20	12.5 × 25	16 × 20	16 × 25 16 × 31.5
47	$\begin{array}{c} 12.5\times20\\ 12.5\times25 \end{array}$	12.5 × 20 12.5 × 25	12.5 × 25 16 × 20	16 × 25	16 × 25 16 × 31.5	16 × 31.5 18 × 31.5
68	12.5 × 25 16 × 20	12.5×25 16 ×20	16 × 25	18 × 31.5	18 × 31.5 18 × 35	18 × 35
100	12.5 × 25 16 × 25	16 × 25	16 × 31.5	18 × 35 20 × 30	20 × 35	20 × 40
150	16 × 31.5	18 × 31.5	18 ×40	20 ×40	20 × 40	
220	16 × 31.5 18 × 31.5	18 × 35	18 × 40			
270	18 × 35 18 × 40	20 × 35	22 × 35			
330	18 × 35 20 × 30	22 × 35	22 × 40			
470	22 × 35					
560	22 × 40					





B41851

Standard series - 105 °C

Technical data and ordering codes - B41851

C _R	Case	ESR _{max}	ESR _{max}	Z _{max}	I _{AC,R}	I _{AC,max}	Ordering code
120 Hz	dimensions	120 Hz	10 kHz	100 kHz	120 Hz	120 Hz	(composition see
20 °C	d × I	20 °C	20 °C	20 °C	105 °C	85 °C	below)
μF	mm	Ω	Ω	Ω	mA	mA	,
V _R = 6.3 V	DC	1	1	I	I	•	-
220	6.3 × 11	2.1	1.6	1.5	160	225	B41851A2227M***
270	6.3 × 11	1.7	1.3	1.2	175	245	B41851A2277M***
330	6.3 imes 11	1.4	1.1	1.0	195	275	B41851A2337M***
470	8 ×11.5	1.0	0.77	0.71	265	370	B41851A2477M***
560	8 × 11.5	0.83	0.64	0.59	290	405	B41851A2567M***
680	10 × 12.5	0.68	0.52	0.49	360	505	B41851A2687M***
1000	10 × 12.5	0.46	0.35	0.33	455	635	B41851A2108M***
1500	10 ×16	0.31	0.24	0.22	525	735	B41851F2158M***
2200	10 ×20	0.23	0.18	0.16	710	995	B41851A2228M***
3300	10 ×20	0.16	0.12	0.11	840	1175	B41851A2338M***
4700	12.5 imes 25	0.12	0.09	0.09	1120	1570	B41851A2478M***
V _R = 10 V	DC						
100	5 × 11	4.0	3.1	2.90	105	150	B41851A3107M***
150	6.3 × 11	2.7	2.1	1.90	115	160	B41851A3157M***
220	6.3 × 11	1.8	1.4	1.30	175	245	B41851A3227M***
270	6.3 imes 11	1.5	1.2	1.10	180	250	B41851A3277M***
330	8 × 11.5	1.2	0.92	0.86	220	310	B41851A3337M***
470	8 × 11.5	0.85	0.65	0.61	280	390	B41851A3477M***
560	8 × 11.5	0.71	0.55	0.51	290	405	B41851B3567M***
680	10 × 12.5	0.59	0.45	0.42	330	460	B41851A3687M***
1000	10 × 12.5	0.40	0.31	0.29	460	645	B41851A3108M***
1500	10 ×20	0.27	0.21	0.19	510	715	B41851A3158M***
2200	10 ×20	0.20	0.15	0.14	760	1065	B41851A3228M***
3300	12.5 imes 25	0.14	0.11	0.10	1085	1520	B41851A3338M***
4700	16 ×20	0.11	0.08	0.08	1190	1665	B41851A3478M***
6800	16 ×25	0.08	0.06	0.06	1575	2205	B41851F3688M***
8200	16 × 31.5	0.08	0.06	0.06	1610	2255	B41851F3828M***
10000	18 × 31.5	0.07	0.05	0.05	1820	2250	B41851F3109M***

Composition of ordering code

- 000 = for standard leads, bulk
- 001 = for kinked leads, bulk (for $\emptyset \ge 10$ mm)
- 002 = for cut leads, bulk (for $\emptyset \ge 10$ mm)
- 003 = for crimped leads, blister (for $\emptyset \ge$ 16 mm)
- 004 = for J leads, blister (from $d \times I = 10 \times 12.5$ mm to 18×35 mm)
- 008 = for taped leads, Ammo pack, lead spacing F = 5.0 mm (from $d \times I = 6.3 \times 11$ mm to 12.5×25 mm)
- 009 = for taped leads, Ammo pack, lead spacing F = 7.5 mm (from $d \times I = 16 \times 20$ mm to 18×31.5 mm)
- 012 = for bent 90° leads, blister (for \emptyset 16 and 18 mm)



B41851

Technical data and ordering codes - B41851

	0			7	1	h	Oudering a sede
C _R	Case	ESR _{max}	ESR _{max}	Z _{max}	I _{AC,R}	AC,max	Ordering code
120 Hz	dimensions	120 Hz	10 kHz	100 kHz	120 Hz	120 Hz	(composition see
20 °C	d × I	20 °C	20 °C	20 °C	105 °C	85 °C	below)
μF	mm	Ω	Ω	Ω	mA	mA	
$V_{R} = 16 V$	DC						
68	5 × 11	4.9	3.8	3.50	70	100	B41851A4686M***
100	5 ×11	3.3	2.6	2.40	115	160	B41851A4107M***
150	6.3 imes 11	2.2	1.7	1.60	125	175	B41851A4157M***
220	6.3 imes 11	1.5	1.2	1.10	190	265	B41851F4227M***
270	8 × 11.5	1.2	0.94	0.88	195	275	B41851A4277M***
330	8 × 11.5	1.0	0.77	0.72	265	370	B41851A4337M***
470	8 × 11.5	0.71	0.54	0.50	315	440	B41851K4477M***
560	10 × 12.5	0.59	0.46	0.42	360	505	B41851A4567M***
680	10 × 12.5	0.49	0.38	0.35	390	545	B41851F4687M***
1000	10 ×16	0.33	0.26	0.24	560	785	B41851A4108M***
1500	10 ×20	0.22	0.17	0.16	650	910	B41851F4158M***
2200	12.5 imes 20	0.17	0.13	0.12	920	1290	B41851F4228M***
3300	12.5 imes 25	0.12	0.09	0.09	1170	1640	B41851F4338M***
3300	16 ×25	0.12	0.09	0.09	1260	1765	B41851A4338M***
4700	16 ×25	0.09	0.07	0.07	1500	2100	B41851A4478M***
6800	16 × 31.5	0.07	0.06	0.05	1600	2240	B41851F4688M***
6800	18 × 31.5	0.07	0.06	0.05	1680	2350	B41851A4688M***
8200	18 × 31.5	0.07	0.05	0.05	1700	2380	B41851F4828M***
10000	18 ×35	0.06	0.05	0.04	1950	2730	B41851F4109M***
$V_{R} = 25 V$	DC						
47	5 ×11	5.6	4.3	4.0	83	116	B41851A5476M***
100	6.3 imes 11	2.7	2.0	1.9	140	195	B41851A5107M***
150	6.3 imes 11	1.8	1.4	1.3	145	205	B41851F5157M***
220	8 ×11.5	1.2	0.93	0.86	240	335	B41851A5227M***
270	8 ×11.5	1.0	0.76	0.70	250	350	B41851A5277M***
330	8 ×11.5	0.80	0.62	0.57	310	435	B41851F5337M***
330	10 × 12.5	0.80	0.62	0.57	320	450	B41851A5337M***
470	10 × 12.5	0.56	0.43	0.40	380	530	B41851F5477M***

Composition of ordering code

- 000 = for standard leads, bulk
- 001 = for kinked leads, bulk (for $\emptyset \ge 10 \text{ mm}$)
- 002 = for cut leads, bulk (for $\varnothing \ge 10$ mm)
- 003 = for crimped leads, blister (for $\emptyset \ge 16$ mm)
- 004 = for J leads, blister (from $d \times I = 10 \times 12.5$ mm to 18×35 mm)
- 008 = for taped leads, Ammo pack, lead spacing F = 5.0 mm (from $d \times I = 6.3 \times 11$ mm to 12.5×25 mm)
- 009 = for taped leads, Ammo pack, lead spacing F = 7.5 mm (from $d \times I = 16 \times 20$ mm to 18×31.5 mm)
- 012 = for bent 90° leads, blister (for \emptyset 16 and 18 mm)





B41851

Standard series - 105 °C

Technical data and ordering codes - B41851

C _R	Case	ESR _{max}	ESR _{max}	Z _{max}	I _{AC,R}	I _{AC,max}	Ordering code
120 Hz	dimensions	120 Hz	10 kHz	100 kHz	120 Hz	120 Hz	(composition see
20 °C	d × l	20 °C	20 °C	20 °C	105 °C	85 °C	below)
μF	mm	Ω	Ω	Ω	mA	mA	,
V _R = 25 V	DC						
560	10 ×16	0.47	0.36	0.34	400	560	B41851A5567M***
680	10 ×16	0.39	0.30	0.28	440	615	B41851F5687M***
1000	10 ×20	0.27	0.20	0.19	680	950	B41851A5108M***
1500	12.5 imes 20	0.18	0.14	0.13	770	1080	B41851F5158M***
2200	12.5 imes 25	0.14	0.10	0.10	1090	1525	B41851F5228M***
3300	16 ×25	0.10	0.08	0.07	1400	1960	B41851A5338M***
4700	16 × 31.5	0.08	0.06	0.06	1700	2380	B41851A5478M***
6800	18 ×35	0.06	0.05	0.05	1850	2590	B41851F5688M***
8200	18 ×40	0.06	0.05	0.04	1900	2660	B41851F5828M***
10000	20 ×40	0.06	0.04	0.04	2050	2870	B41851F5109M***
V _R = 35 V	DC						
33	5 × 11	7.0	5.40	5.0	75	105	B41851A7336M***
47	5 × 11	4.9	3.80	3.5	93	130	B41851A7476M***
68	6.3 imes 11	3.4	2.60	2.4	110	155	B41851A7686M***
100	6.3 imes 11	2.3	1.80	1.7	150	210	B41851F7107M***
150	8 × 11.5	1.5	1.20	1.1	210	295	B41851A7157M***
220	8 × 11.5	1.1	0.81	0.75	270	380	B41851F7227M***
270	10 × 12.5	0.86	0.66	0.61	300	420	B41851A7277M***
330	10 × 12.5	0.70	0.54	0.50	350	490	B41851A7337M***
470	10 ×16	0.49	0.38	0.35	460	645	B41851A7477M***
560	10 ×20	0.41	0.32	0.30	540	755	B41851A7567M***
680	10 ×20	0.34	0.26	0.24	590	825	B41851A7687M***
1000	12.5×20	0.23	0.18	0.17	810	1135	B41851F7108M***
1500	16 ×20	0.15	0.12	0.11	980	1370	B41851F7158M***
2200	16 ×25	0.12	0.09	0.09	1260	1765	B41851F7228M***
3300	16 × 31.5	0.09	0.07	0.06	1500	2100	B41851F7338M***
4700	18 ×35	0.07	0.05	0.05	1780	2490	B41851K7478M***
6800	18 ×40	0.06	0.05	0.04	2000	2800	B41851K7688M***

Composition of ordering code

- 000 = for standard leads, bulk
- 001 = for kinked leads, bulk (for $\emptyset \ge 10$ mm)
- 002 = for cut leads, bulk (for $\emptyset \ge 10$ mm)
- 003 = for crimped leads, blister (for $\emptyset \ge$ 16 mm)
- 004 = for J leads, blister (from $d \times I = 10 \times 12.5$ mm to 18×35 mm)
- 008 = for taped leads, Ammo pack, lead spacing F = 5.0 mm (from $d \times I = 6.3 \times 11$ mm to 12.5×25 mm)
- 009 = for taped leads, Ammo pack, lead spacing F = 7.5 mm (from $d \times I = 16 \times 20$ mm to 18×31.5 mm)
- 012 = for bent 90° leads, blister (for \emptyset 16 and 18 mm)



B41851

Technical data and ordering codes - B41851

C _R	Case	ESR _{max}	ESR _{max}	Z _{max}	I _{AC,R}	I _{AC,max}	Ordering code
120 Hz	dimensions	120 Hz	10 kHz	100 kHz	120 Hz	120 Hz	(composition see
20 °C	d×l	20 °C	20 °C	20 °C	105 °C	85 °C	below)
μF	mm	Ω	Ω	Ω	mA	mA	
V _R = 50 V	DC	•					
1	5 × 11	199	153	142	13	18	B41851A6105M***
2.2	5 ×11	90	69	64	20	28	B41851A6225M***
3.3	5 × 11	60	46	43	25	35	B41851A6335M***
4.7	5 ×11	42	32	30	30	42	B41851A6475M***
10	5 × 11	20	15	14	46	65	B41851A6106M***
22	5 × 11	9.0	7.0	6.5	67	94	B41851A6226M***
33	6.3 imes 11	6.0	4.6	4.3	90	126	B41851A6336M***
47	6.3 imes 11	4.2	3.3	3.0	115	160	B41851A6476M***
68	6.3 imes 11	2.9	2.3	2.1	150	210	B41851F6686M***
100	8 × 11.5	2.0	1.5	1.4	190	265	B41851A6107M***
150	8 × 11.5	1.3	1.0	0.95	210	295	B41851F6157M***
220	10 × 12.5	0.90	0.70	0.65	300	420	B41851A6227M***
270	10 ×16	0.74	0.57	0.53	360	505	B41851A6277M***
330	10 ×16	0.60	0.46	0.43	410	575	B41851A6337M***
470	10 ×20	0.42	0.33	0.30	540	755	B41851A6477M***
560	12.5 imes 20	0.36	0.27	0.25	651	910	B41851F6567M***
680	12.5 imes 20	0.29	0.23	0.21	700	980	B41851F6687M***
1000	12.5 imes 25	0.20	0.15	0.14	950	1330	B41851F6108M***
1500	16 ×25	0.13	0.10	0.09	1260	1765	B41851F6158M***
2200	16 × 31.5	0.11	0.08	0.08	1410	1975	B41851F6228M***
2200	18 ×35	0.11	0.08	0.08	1540	2155	B41851A6228M***
3300	18 ×35	0.08	0.06	0.06	1770	2480	B41851K6338M***
4700	20 ×40	0.06	0.05	0.05	2100	2940	B41851K6478M***

Composition of ordering code

- *** = Version
 - 000 = for standard leads, bulk
 - 001 = for kinked leads, bulk (for $\emptyset \ge 10 \text{ mm}$)
 - 002 = for cut leads, bulk (for $\emptyset \ge 10 \text{ mm}$)
 - 003 = for crimped leads, blister (for $\emptyset \ge$ 16 mm)
 - 004 = for J leads, blister (from $d \times I = 10 \times 12.5$ mm to 18×35 mm)
 - 008 = for taped leads, Ammo pack, lead spacing F = 5.0 mm (from d × I = 6.3 × 11 mm to 12.5×25 mm)
 - 009 = for taped leads, Ammo pack, lead spacing F = 7.5 mm (from d × I = 16 × 20 mm to 18 × 31.5 mm)
 - 012 = for bent 90° leads, blister (for \emptyset 16 and 18 mm)



B41851

Standard series - 105 °C

Technical data and ordering codes - B41851

C _R	Case	ESR _{max}	ESR _{max}	Z _{max}	I _{AC,R}	I _{AC,max}	Ordering code
120 Hz	dimensions	120 Hz	10 kHz	100 kHz	120 Hz	120 Hz	(composition see
20 °C	d×l	20 °C	20 °C	20 °C	105 °C	85 °C	below)
μF	mm	Ω	Ω	Ω	mA	mA	,
V _R = 63 V	DC						
6.8	5 × 11	29	23	21	35	50	B41851A8685M***
10	5 × 11	20	15	14	46	65	B41851A8106M***
22	5 × 11	9.0	7.0	6.5	70	100	B41851F8226M***
22	6.3 imes 11	9.0	7.0	6.5	77	110	B41851A8226M***
33	6.3 imes 11	6.0	4.6	4.3	100	140	B41851A8336M***
47	6.3 imes 11	4.2	3.3	3.0	120	170	B41851F8476M***
47	8 ×11.5	4.2	3.3	3.0	130	185	B41851A8476M***
68	8 ×11.5	2.9	2.3	2.1	155	220	B41851F8686M***
100	8 ×11.5	2.0	1.5	1.4	200	280	B41851F8107M***
150	10 × 12.5	1.3	1.0	0.95	250	350	B41851F8157M***
220	10 ×16	0.90	0.70	0.65	335	470	B41851A8227M***
270	10 ×20	0.74	0.57	0.53	410	575	B41851A8277M***
330	10 ×20	0.60	0.46	0.43	510	715	B41851A8337M***
470	12.5×20	0.42	0.33	0.30	640	895	B41851F8477M***
470	12.5×25	0.42	0.33	0.30	655	920	B41851A8477M***
560	12.5×25	0.36	0.27	0.25	700	980	B41851F8567M***
680	16 ×20	0.29	0.23	0.21	770	1080	B41851F8687M***
1000	16 ×25	0.20	0.15	0.14	930	1300	B41851F8108M***
1000	16 × 31.5	0.20	0.15	0.14	980	1375	B41851A8108M***
1500	18 ×31.5	0.13	0.10	0.09	1260	1765	B41851F8158M***
2200	18 ×35	0.11	0.08	0.08	1650	2310	B41851A8228M***
2200	18 ×40	0.11	0.08	0.08	1650	2310	B41851F8228M***
3300	20 ×40	0.08	0.06	0.06	1950	2730	B41851A8338M***
4700	25×40	0.06	0.05	0.05	2250	3150	B41851F8478M***

Composition of ordering code

- 000 = for standard leads, bulk
- 001 = for kinked leads, bulk (for $\emptyset \ge 10 \text{ mm}$)
- 002 = for cut leads, bulk (for $\emptyset \ge 10$ mm)
- 003 = for crimped leads, blister (for $\emptyset \ge$ 16 mm)
- 004 = for J leads, blister (from $d \times I = 10 \times 12.5$ mm to 18×35 mm)
- 008 = for taped leads, Ammo pack, lead spacing F = 5.0 mm (from $d \times I = 6.3 \times 11$ mm to 12.5×25 mm)
- 009 = for taped leads, Ammo pack, lead spacing F = 7.5 mm (from $d \times I = 16 \times 20$ mm to 18×31.5 mm)
- 012 = for bent 90° leads, blister (for \emptyset 16 and 18 mm)



B41851

Technical data and ordering codes - B41851

C _R	Case	ESR _{max}	ESR _{max}	Z _{max}	I _{AC,R}	I _{AC,max}	Ordering code
120 Hz	dimensions	120 Hz	10 kHz	100 kHz	120 Hz	120 Hz	(composition see
20 °C	d×l	20 °C	20 °C	20 °C	105 °C	85 °C	below)
μF	mm	Ω	Ω	Ω	mA	mA	,
V _R = 100 \	/ DC	•				•	
0.1	5 ×11	1658	1275	1184	1.5	2.1	B41851A9104M***
0.22	5 ×11	754	580	538	3.4	4.8	B41851A9224M***
0.33	5 ×11	502	386	359	5.0	7.0	B41851A9334M***
0.47	5 ×11	353	271	252	7.1	10	B41851A9474M***
0.68	5 ×11	244	188	174	9.1	13	B41851A9684M***
1	5 ×11	166	128	118	15	21	B41851A9105M***
1.5	5 ×11	111	85	79	17	24	B41851A9155M***
2.2	5 ×11	75	58	54	21	30	B41851A9225M***
3.3	5 ×11	50	39	36	29	41	B41851A9335M***
4.7	5 ×11	35	27	25	32	45	B41851A9475M***
10	6.3 imes 11	17	13	12	53	74	B41851A9106M***
22	8 × 11.5	7.5	5.8	5.4	98	137	B41851A9226M***
33	10 × 12.5	5.0	3.9	3.6	135	190	B41851A9336M***
47	10 × 12.5	3.5	2.7	2.5	160	225	B41851B9476M***
68	10 ×16	2.4	1.9	1.7	195	275	B41851A9686M***
100	10 ×20	1.7	1.3	1.2	245	345	B41851A9107M***
150	12.5 imes 25	1.1	0.85	0.79	385	540	B41851A9157M***
220	12.5×25	0.75	0.58	0.54	435	610	B41851A9227M***
270	16 ×25	0.61	0.47	0.44	540	755	B41851A9277M***
330	16 ×25	0.50	0.39	0.36	560	785	B41851A9337M***
470	16 × 31.5	0.35	0.27	0.25	700	980	B41851A9477M***
560	16 × 31.5	0.30	0.23	0.21	735	1030	B41851A9567M***
680	18 ×40	0.24	0.19	0.17	770	1080	B41851F9687M***
1000	20×40	0.17	0.13	0.12	980	1370	B41851A9108M***

Composition of ordering code

- 000 = for standard leads, bulk
- 001 = for kinked leads, bulk (for $\emptyset \ge 10 \text{ mm}$)
- 002 = for cut leads, bulk (for $\emptyset \ge 10$ mm)
- 003 = for crimped leads, blister (for $\emptyset \ge$ 16 mm)
- 004 = for J leads, blister (from $d \times I = 10 \times 12.5$ mm to 18×35 mm)
- 008 = for taped leads, Ammo pack, lead spacing F = 5.0 mm (from $d \times I = 6.3 \times 11$ mm to 12.5×25 mm)
- 009 = for taped leads, Ammo pack, lead spacing F = 7.5 mm (from $d \times I = 16 \times 20$ mm to 18×31.5 mm)
- 012 = for bent 90° leads, blister (for \emptyset 16 and 18 mm)



B43851

Standard series - 105 °C

Technical data and ordering codes - B43851

C _R	Case	ESR _{max}	ESR _{max}	Z _{max}	I _{AC,R}	I _{AC.max}	Ordering code
120 Hz	dimensions	120 Hz	10 kHz	100 kHz	120 Hz	120 Hz	(composition see
20 °C	d×l	20 °C	20 °C	20 °C	105 °C	85 °C	below)
μF	mm	Ω	Ω	Ω	mA	mA	,
$V_{\rm R} = 160 \rm V$		1	1	1		1	1
0.47	6.3 × 11	395	296	158	11	19	B43851A1474M***
0.68	6.3 × 11	273	205	109	13	22	B43851A1684M***
1	6.3 × 11	186	139	74	16	27	B43851A1105M***
1.5	6.3 × 11	124	93	50	21	36	B43851A1155M***
2.2	6.3 × 11	85	63	34	23	39	B43851A1225M***
3.3	6.3 imes 11	56	42	22	28	48	B43851A1335M***
4.7	6.3 imes 11	40	30	16	35	60	B43851F1475M***
6.8	8 ×11.5	27	21	11	46	78	B43851A1685M***
10	8 ×11.5	18	14	7.4	56	95	B43851F1106M***
22	10 × 12.5	13	9.5	5.0	91	155	B43851F1226M***
22	10 ×16	8.4	6.3	3.4	108	184	B43851A1226M***
33	10 ×16	7.5	5.6	3.0	125	213	B43851F1336M***
33	10 ×20	5.6	4.2	2.2	143	243	B43851A1336M***
47	12.5×20	4.5	3.4	1.8	188	320	B43851F1476M***
47	12.5×25	4.0	3.0	1.6	203	345	B43851A1476M***
68	12.5×25	2.7	2.1	1.1	245	417	B43851F1686M***
68	16 ×20	2.7	2.1	1.1	255	434	B43851A1686M***
100	12.5×25	2.3	1.7	0.92	300	510	B43851F1107M***
100	16 ×25	1.8	1.4	0.74	332	564	B43851A1107M***
150	16 × 31.5	1.2	0.92	0.49	420	714	B43851A1157M***
220	16 × 31.5	0.95	0.71	0.38	532	904	B43851F1227M***
220	18 ×31.5	0.84	0.63	0.34	560	952	B43851A1227M***
270	18 ×35	0.75	0.56	0.30	630	1071	B43851F1277M***
270	18 ×40	0.67	0.50	0.27	665	1131	B43851A1277M***
330	18 ×35	0.70	0.53	0.28	695	1182	B43851F1337M***
330	20 × 30	0.56	0.42	0.22	700	1190	B43851A1337M***
470	22 × 35	0.40	0.30	0.16	910	1547	B43851A1477M***
560	22 × 40	0.33	0.25	0.13	1050	1785	B43851A1567M***

Composition of ordering code

- 000 = for standard leads, bulk
- 001 = for kinked leads, bulk (for $\emptyset \ge 10$ mm)
- 002 = for cut leads, bulk (for $\emptyset \ge 10 \text{ mm}$)
- 003 = for crimped leads, blister (for $\emptyset \ge$ 16 mm)
- 004 = for J leads, blister (from $d \times I = 10 \times 12.5$ mm to 18×35 mm)
- 008 = for taped leads, Ammo pack, lead spacing F = 5.0 mm (from d × I = 6.3 × 11 mm to 12.5×25 mm)
- 009 = for taped leads, Ammo pack, lead spacing F = 7.5 mm (from $d \times I = 16 \times 20$ mm to 18×31.5 mm)
- 012 = for bent 90° leads, blister (for \emptyset 16 and 18 mm)



B43851

Technical data and ordering codes - B43851

-	0	500	500	7		1.	Quality in a state
C _R	Case	ESR _{max}	ESR _{max}	Z _{max}	I _{AC,R}	I _{AC,max}	Ordering code
120 Hz	dimensions	120 Hz	10 kHz	100 kHz	120 Hz	120 Hz	(composition see
20 °C	d × I	20 °C	20 °C	20 °C	105 °C	85 °C	below)
μF	mm	Ω	Ω	Ω	mA	mA	
V _R = 200 V	DC						
0.47	6.3 × 11	395	296	158	11	19	B43851A2474M***
0.68	6.3 × 11	273	205	109	13	22	B43851A2684M***
1	6.3 × 11	186	139	74	16	27	B43851A2105M***
1.5	6.3 × 11	124	93	50	21	36	B43851A2155M***
2.2	6.3 × 11	85	63	34	23	39	B43851A2225M***
3.3	6.3 × 11	56	42	22	28	48	B43851A2335M***
4.7	8 ×11.5	40	30	16	38	65	B43851A2475M***
6.8	10 × 12.5	27	21	11	55	94	B43851A2685M***
10	10 × 12.5	18	14	7.4	66	112	B43851B2106M***
22	10 ×16	8.4	6.3	3.4	108	184	B43851K2226M***
22	10 ×20	8.4	6.3	3.4	120	204	B43851A2226M***
33	10 ×20	5.6	4.2	2.2	144	245	B43851B2336M***
47	12.5×20	4.5	3.4	1.8	190	323	B43851K2476M***
47	12.5×25	4.0	3.0	1.6	203	345	B43851A2476M***
68	12.5×25	3.3	2.5	1.3	245	417	B43851K2686M***
68	16 × 20	3.3	2.5	1.3	255	434	B43851A2686M***
100	16 × 25	1.8	1.4	0.74	332	564	B43851A2107M***
150	18 × 31.5	1.2	0.92	0.49	448	762	B43851A2157M***
220	18 × 35	0.84	0.63	0.34	539	916	B43851A2227M***
270	20 × 35	0.67	0.50	0.27	637	1083	B43851A2277M***
330	22 × 35	0.56	0.42	0.22	742	1261	B43851A2337M***

Composition of ordering code

*** = Version

- 000 = for standard leads, bulk
- 001 = for kinked leads, bulk (for $\emptyset \ge 10 \text{ mm}$)

002 = for cut leads, bulk (for $\emptyset \ge 10$ mm)

003 = for crimped leads, blister (for $\emptyset \ge 16$ mm)

004 = for J leads, blister (from $d \times I = 10 \times 12.5$ mm to 18×35 mm)

- 008 = for taped leads, Ammo pack, lead spacing F = 5.0 mm (from $d \times I = 6.3 \times 11$ mm to 12.5×25 mm)
- 009 = for taped leads, Ammo pack, lead spacing F = 7.5 mm (from $d \times l = 16 \times 20$ mm to 18×31.5 mm)
- 012 = for bent 90° leads, blister (for \emptyset 16 and 18 mm)



B43851

Standard series - 105 °C

Technical data and ordering codes - B43851

C _R	Case	ESR _{max}	ESR _{max}	Z _{max}	I _{AC.R}	I _{AC,max}	Ordering code
120 Hz	dimensions	120 Hz	10 kHz	100 kHz	120 Hz	120 Hz	(composition see
20 °C	d×l	20 °C	20 °C	20 °C	105 °C	85 °C	below)
μF	mm	Ω	Ω	Ω	mA	mA	,
V _R = 250 V	DC						
0.47	6.3 × 11	395	296	158	11	19	B43851F2474M***
0.68	6.3×11	273	205	109	13	22	B43851F2684M***
1	6.3×11	186	139	74	16	27	B43851F2105M***
1.5	6.3×11	124	93	50	21	36	B43851F2155M***
2.2	6.3×11	85	63	34	23	39	B43851F2225M***
3.3	8 × 11.5	56	42	22	35	60	B43851F2335M***
4.7	8 ×11.5	40	30	16	38	65	B43851K2475M***
6.8	10 × 12.5	27	21	11	55	94	B43851F2685M***
10	10 × 12.5	23	17	9.0	66	112	B43851K2106M***
10	10 ×16	18	14	7.4	74	126	B43851F2106M***
22	10 ×20	8.4	6.3	3.4	120	204	B43851F2226M***
33	12.5×20	5.6	4.2	2.2	161	274	B43851K2336M***
47	12.5×25	4.3	3.2	1.7	203	345	B43851G2476M***
47	16 ×20	4.0	3.0	1.6	210	357	B43851F2476M***
68	16 ×25	2.7	2.1	1.1	266	452	B43851F2686M***
100	16 × 31.5	1.8	1.4	0.74	364	619	B43851K2107M***
150	18 ×40	1.2	0.92	0.49	430	731	B43851F2157M***
220	18 ×40	0.84	0.63	0.34	476	809	B43851F2227M***
270	22 × 35	0.67	0.50	0.27	567	964	B43851F2277M***
330	22 ×40	0.56	0.42	0.22	658	1119	B43851F2337M***

Composition of ordering code

- 000 = for standard leads, bulk
- 001 = for kinked leads, bulk (for $\emptyset \ge 10 \text{ mm}$)
- 002 = for cut leads, bulk (for $\emptyset \ge 10 \text{ mm}$)
- 003 = for crimped leads, blister (for $\emptyset \ge 16$ mm)
- 004 = for J leads, blister (from $d \times I$ = 10 \times 12.5 mm to 18 \times 35 mm)
- 008 = for taped leads, Ammo pack, lead spacing F = 5.0 mm (from $d \times I = 6.3 \times 11$ mm to 12.5×25 mm)
- 009 = for taped leads, Ammo pack, lead spacing F = 7.5 mm (from d × l = 16 × 20 mm to 18 × 31.5 mm)
- 012 = for bent 90° leads, blister (for \emptyset 16 and 18 mm)



B43851

Technical data and ordering codes - B43851

	0			7	1	1	Ordenin r. ee de		
C _R	Case	ESR _{max}		Z _{max}	AC,R	AC,max	Ordering code		
120 Hz	dimensions	120 Hz	10 kHz	100 kHz	120 Hz	120 Hz	(composition see		
20 °C	d × I	20 °C	20 °C	20 °C	105 °C	85 °C	below)		
μF	mm	Ω	Ω	Ω	mA	mA			
V _R = 350 V DC									
0.47	6.3×11	395	296	158	10	17	B43851A4474M***		
0.68	6.3×11	273	205	109	12	20	B43851A4684M***		
1	6.3×11	186	139	74	15	26	B43851A4105M***		
1.5	8 ×11.5	124	93	50	22	37	B43851A4155M***		
2.2	8 ×11.5	85	63	34	26	44	B43851A4225M***		
3.3	10 × 12.5	56	42	22	38	65	B43851A4335M***		
4.7	10 × 12.5	40	30	16	45	77	B43851A4475M***		
6.8	10 ×16	27	21	11	60	102	B43851A4685M***		
10	10 ×20	18	14	7.4	81	138	B43851A4106M***		
22	12.5×25	8.4	6.3	3.4	140	238	B43851A4226M***		
33	12.5×25	5.6	4.2	2.2	168	286	B43851F4336M***		
47	16 ×25	4.0	3.0	1.6	210	357	B43851F4476M***		
68	18 × 31.5	2.7	2.1	1.1	294	500	B43851A4686M***		
100	18 × 35	2.3	1.7	0.90	364	619	B43851F4107M***		
100	20 × 30	1.8	1.4	0.74	371	631	B43851A4107M***		
150	20 ×40	1.2	0.92	0.49	490	833	B43851A4157M***		

Composition of ordering code

- 000 = for standard leads, bulk
- 001 = for kinked leads, bulk (for $\emptyset \ge 10 \text{ mm}$)
- 002 = for cut leads, bulk (for $\emptyset \ge 10 \text{ mm}$)
- 003 = for crimped leads, blister (for $\emptyset \ge 16$ mm)
- 004 = for J leads, blister (from $d \times I = 10 \times 12.5$ mm to 18×35 mm)
- 008 = for taped leads, Ammo pack, lead spacing F = 5.0 mm (from d × l = 6.3 × 11 mm to 12.5×25 mm)
- 009 = for taped leads, Ammo pack, lead spacing F = 7.5 mm (from $d \times I = 16 \times 20$ mm to 18×31.5 mm)
- 012 = for bent 90° leads, blister (for \emptyset 16 and 18 mm)



B43851

Standard series - 105 °C

Technical data and ordering codes - B43851

C _B	Case	ESR _{max}	ESR _{max}	Z _{max}	I _{AC.R}	I _{AC,max}	Ordering code
120 Hz	dimensions	120 Hz	10 kHz	100 kHz	120 Hz	120 Hz	(composition see
20 °C	d×l	20 °C	20 °C	20 °C	105 °C	85 °C	below)
μF	mm	Ω	Ω	Ω	mA	mA	,
$V_{R} = 400 V$		<u>1</u>	<u> </u>	<u> </u>	<u></u>	<u></u>	I
2.2	10 × 12.5	85	63	34	32	54	B43851A9225M***
3.3	10 × 12.5	56	42	22	38	65	B43851A9335M***
4.7	10 × 16	40	30	16	49	83	B43851A9475M***
6.8	10 × 16	27	21	11	60	102	B43851A9685M***
10	10 × 20	18	14	7.4	80	136	B43851A9106M***
22	12.5×25	8.4	6.3	3.4	140	238	B43851F9226M***
33	16 ×20	5.6	4.2	2.2	168	286	B43851F9336M***
47	16 ×25	4.0	3.0	1.6	196	333	B43851F9476M***
47	16 × 31.5	4.0	3.0	1.6	210	357	B43851A9476M***
68	18 × 31.5	3.3	2.4	1.3	294	500	B43851F9686M***
68	18 ×35	2.7	2.1	1.1	310	527	B43851A9686M***
100	20 × 35	1.8	1.4	0.74	322	547	B43851A9107M***
150	20 ×40	1.2	0.92	0.49	420	714	B43851A9157M***
V _R = 450 V	DC						
2.2	10 × 12.5	85	63	34	24	41	B43851A5225M***
3.3	10 × 16	56	42	22	32	54	B43851A5335M***
4.7	10 × 16	40	30	16	35	60	B43851F5475M***
4.7	10 ×20	40	30	16	40	68	B43851A5475M***
6.8	10 ×20	27	21	11	53	90	B43851A5685M***
10	10 ×20	26	19	10	56	95	B43851F5106M***
10	12.5×25	18	14	7.4	63	107	B43851A5106M***
22	12.5×25	14	10	5.4	100	170	B43851F5226M***
22	16 × 25	8.4	6.3	3.4	115	196	B43851A5226M***
33	16 × 25	7.6	5.7	3.0	125	213	B43851F5336M***
33	16 × 31.5	5.6	4.2	2.2	133	226	B43851A5336M***
47	16 × 31.5	4.8	3.6	1.9	155	264	B43851F5476M***
47	18 × 31.5	4.0	3.0	1.6	185	315	B43851A5476M***
68	18 × 35	2.7	2.1	1.1	193	328	B43851A5686M***
100	20 ×40	1.8	1.4	0.74	207	352	B43851A5107M***

Composition of ordering code

*** = Version

000 = for standard leads, bulk

001 = for kinked leads, bulk (for $\emptyset \ge 10 \text{ mm}$)

- 002 = for cut leads, bulk (for $\emptyset \ge 10 \text{ mm}$)
- 003 = for crimped leads, blister (for $\emptyset \ge 16$ mm)
- 004 = for J leads, blister (from $d \times I = 10 \times 12.5$ mm to 18×35 mm)
- 008 = for taped leads, Ammo pack, lead spacing F = 5.0 mm (from $d \times I = 6.3 \times 11$ mm to 12.5×25 mm)

009 = for taped leads, Ammo pack, lead spacing F = 7.5 mm (from $d \times l = 16 \times 20$ mm to 18×31.5 mm)

012 = for bent 90° leads, blister (for \emptyset 16 and 18 mm)

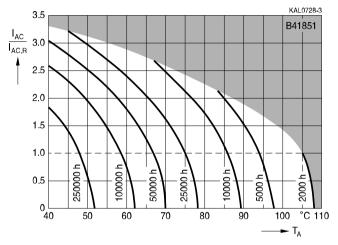


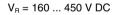
Standard series - 105 °C

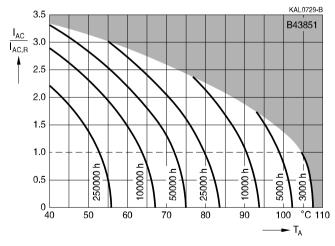
Useful life

depending on ambient temperature $T_{\text{\tiny A}}$ under ripple current operating conditions^{1)}

V_R = 6.3 ... 100 V DC



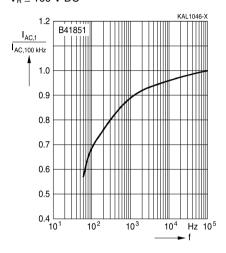




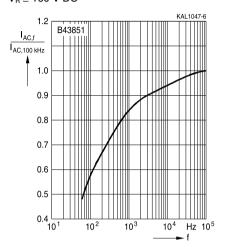
 Refer to chapter "General technical information, 5.3 Calculation of useful life" for an explanation on how to interpret the useful life graphs.



Frequency factor of permissible ripple current I_{AC} versus frequency f $V_{\rm R} \leq 100 \text{ V DC}$



Frequency factor of permissible ripple current I_{AC} versus frequency f $V_R \ge 160 \text{ V DC}$





Standard series - 105 °C

Taping, packing and lead configurations

Taping

Single-ended capacitors are available taped in Ammo pack from diameter 5 to 18 mm as follows:

Lead spacing F = 2.5 mm (\emptyset d = 5 ... 6.3 mm)

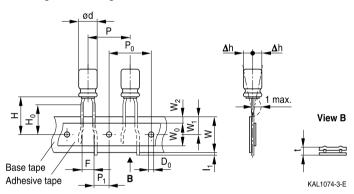
Lead spacing F = 3.5 mm (\emptyset d = 8 mm)

Lead spacing F = 5.0 mm (\emptyset d = 5 ... 12.5 mm)

Lead spacing F = 7.5 mm (\emptyset d = 16 ... 18 mm).


Lead spacing 2.5 mm (Ø d = 5 ... 6.3 mm)

Last 3 digits of ordering code: 007



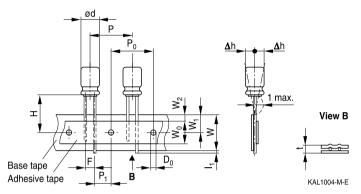
Dimensions in mm

Ød	F	Н	W	W_{0}	W_1	W_2	H₀	Р	P ₀	P ₁	I ₁	t	Δh	D_0
5 6.3	2.5	18.5	18.0	5.5	9.0	1.5	16.0	12.7	12.7	5.1	1.0	0.7	1.0	4.0
Toler- ance	+0.8 -02	±0.75	±0.5	min.	±0.5	max.	±0.5	±1.0	±0.2	±0.5	max.	±0.2	max.	±0.2



Lead spacing 3.5 mm (\emptyset d = 8 mm)

Last 3 digits of ordering code: 006



Dimensions in mm

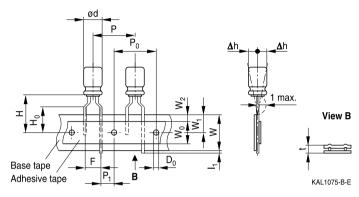
$\varnothing d$	F	Н	W	W ₀	W_1	W_2	Р	P ₀	P ₁	I_1	t	Δh	D ₀
8	3.5	18.5	18.0	12.5	9.0	1.5	12.7	12.7	4.6	1.0	0.7	1.0	4.0
Toler- ance	+0.8 -02	1.0	±0.5	min.	±0.5	max.	±1.0	±0.2	±0.5	max.	±0.2	max.	±0.2



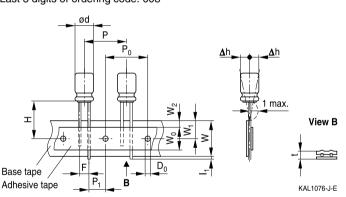
Standard series - 105 °C

Lead spacing 5.0 mm (\varnothing d = 5 ... 8 mm)

Last 3 digits of ordering code: 008



Lead spacing 5.0 mm (\emptyset d = 10 ... 12.5 mm) Last 3 digits of ordering code: 008



Dimensions in mm

\emptyset d	F	Н	W	W_0	W_1	W_2	H _o	Р	P ₀	P ₁	l ₁	t	Δh	D ₀
5	5.0	18.5	18.0	55	9.0	1.5	16.0	10.7	107	3.85	1.0	0.7	1.0	4.0
6.3	5.0	10.5	10.0	5.5	9.0	1.5	10.0	12.7	12.7	3.00	1.0	0.7	1.0	4.0
8		20.0					16.0	12.7	12.7	3.85				
10	5.0	19.0	18.0	12.5	9.0	1.5	-	12.7	12.7	3.85	1.0	0.7	1.0	4.0
12.5		19.0					_	15.0	15.0	5.0				
Toler- ance	+0.8 -02	±0.75	±0.5	min.	±0.5	max.	±0.5	±1.0	±0.2	±0.5	max.	±0.2	max.	±0.2

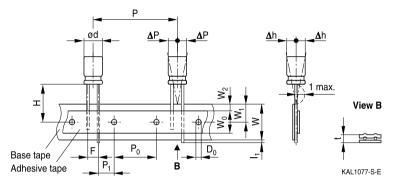
Please read *Cautions and warnings* and *Important notes* at the end of this document.



Standard series - 105 °C

Lead spacing 7.5 mm (\emptyset d = 16 ...18 mm)

Last 3 digits of ordering code: 009



Dimensions in mm

arnothing d	F	Н	W	W_{0}	W_1	W_2	Р	P ₀	P ₁	I_1	t	ΔP	Δh	D_0
16 18 ^{*)}	7.5	18.5	10.0	10.5	0.0	1.5	20.0	15.0	3.75	10	0.7	0	0	4.0
18 ^{*)}	7.5	10.5	10.0	12.5	9.0	1.5	30.0	15.0	3.75	1.0	0.7	0	0	4.0
Toler-	±0.8	-0.5	+0.5	min.	+0.5	may	+1.0	+0.2	±0.5	may	+0.2	+1.0	+1.0	+0.2
ance	±0.0	-0.5 +0.75	±0.5		10.5	max.	1.0	±0.2	10.0	max.	±0.2	±1.0	±1.0	±0.2

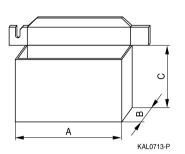
*) Available only for case dimensions 18 \times 20, 18 \times 25 and 18 \times 31.5 mm



B41851, B43851

Packing units and box dimensions

Ammo pack



Case size	Dimer	isions (m	າm)	Packing
d imes I				units
mm	A _{max}	B_{max}	C_{max}	pcs.
5×11	345	55	240	2000
6.3 × 11	345	55	290	2000
8×11.5	345	55	240	1000
10 × 12.5	345	55	280	750
10 × 16	345	60	200	500
10×20	345	60	200	500
12.5 × 20	345	65	280	500
12.5 × 25	345	65	280	500
12.5×25	345	65	280	500
12.5 imes 30	345	65	275	500
16×20	315	65	275	300
16×25	315	65	275	300
16×31.5	315	65	275	300
18×20	315	65	275	250
18×25	315	65	275	250
18×31.5	315	65	275	250



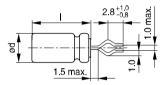
Kinked or cut leads

Single-ended capacitors are available with kinked or cut leads. Other lead configurations also available upon request.

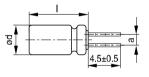
Kinked leads

Last 3 digits of ordering code: 001

With stand-off rubber seal

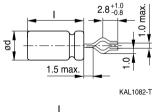


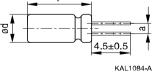






With flat rubber seal





	1
Case size	Dimensions (mm)
$d \times l (mm)$	a ±0.5
10 × 20	5.0
12.5×20	5.0
12.5 imes 25	5.0
12.5 imes 30	5.0
12.5×35	5.0
12.5 imes 40	5.0
16×20	7.5
16 imes 25	7.5
16 × 31.5	7.5
18×20	7.5
18 × 25	7.5
18 × 31.5	7.5
18 × 35	7.5
18 × 40	7.5
20 × 20	10.0
20 × 25	10.0
20 × 40	10.0
22 × 30	10.0
22 × 35	10.0
22 × 40	10.0

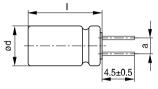


B41851, B43851

Cut leads

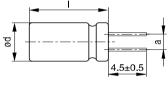
Last 3 digits of ordering code: 002

With stand-off rubber seal



KAL1085-

With flat rubber seal



KAL1086-R

Case size	Dimensions (mm)
$d \times I$ (mm)	a ±0.5
10 × 12.5	5.0
10×16	5.0
10×20	5.0
12.5 × 20	5.0
12.5 × 25	5.0
12.5 × 30	5.0
12.5 × 35	5.0
12.5 × 40	5.0
16×20	7.5
16×25	7.5
16×31.5	7.5
18×20	7.5
18×25	7.5
18×31.5	7.5
18 × 35	7.5
18×40	7.5
20×20	10.0
20 × 25	10.0
20×40	10.0



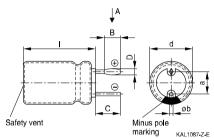
PAPR leads (Protection Against Polarity Reversal)

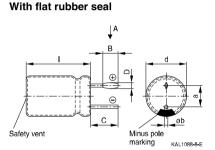
These lead configurations ensure correct placement of the capacitor on the PCB with regard to polarity. PAPR leads are available for diameters from 10 mm up to 20 mm. There are three configurations available: Crimped leads, J leads, bent 90° leads

Crimped leads

Last 3 digits of ordering code: 003

With stand-off rubber seal





Suggestion for PCB hole diameter

ø1.0



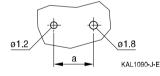
Suggestion for PCB hole diameter, wire ø0.8 mm

а

ø1.5

KAL1089-G-E

Suggestion for PCB hole diameter, wire ø1.0 mm



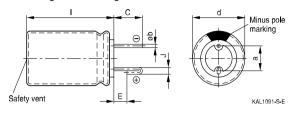
Case size	Dimension	ıs (mm)				
d × l (mm)	B ±0.2	C ±0.5	D ±0.1	E ±0.1	a ±0.5	Øb
16×20	1.5	3.0	1.3	0.3	7.5	0.8 ±0.05
16×25	1.5	3.0	1.3	0.3	7.5	0.8 ±0.05
16 imes 31.5	1.5	3.0	1.3	0.3	7.5	0.8 ±0.05
18×20	1.5	3.0	1.3	0.3	7.5	0.8 ±0.1
18 × 25	1.5	3.0	1.3	0.3	7.5	0.8 ±0.1
18×31.5	1.5	3.0	1.3	0.3	7.5	0.8 ±0.1
18 × 35	1.5	3.0	1.3	0.3	7.5	0.8 ±0.1
18×40	1.5	3.0	1.3	0.3	7.5	0.8 ±0.1
20×20	1.5	3.0	1.6	0.3	10.0	1.0 ±0.1
20 × 25	1.5	3.0	1.6	0.3	10.0	1.0 ±0.1
20×40	1.5	3.0	1.6	0.3	10.0	1.0 ±0.1



Standard series - 105 °C

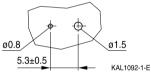
J leads

Last 3 digits of ordering code: 004

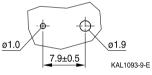


Suggestion for PCB hole diameter


Suggestion for PCB hole diameter, wire $\emptyset 0.6 \text{ mm}$



Suggestion for PCB hole diameter, wire $\emptyset 0.8 \text{ mm}$

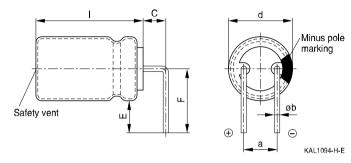


Case size	Dimensions (mm)						
$d \times I$ (mm)	C ±0.5	E ±0.5	J ±0.2	a ±0.5	Øb		
10×12.5	3.2	0.7	1.2	5.0	0.6 ±0.05		
10×16	3.2	0.7	1.2	5.0	0.6 ±0.05		
10×20	3.2	0.7	1.2	5.0	0.6 ±0.05		
12.5 imes 20	3.2	0.7	1.2	5.0	0.6 ±0.05		
12.5 × 25	3.2	0.7	1.2	5.0	0.6 ±0.05		
16×20	3.5	0.7	1.6	7.5	0.8 ±0.05		
16×25	3.5	0.7	1.6	7.5	0.8 ±0.05		
16×31.5	3.5	0.7	1.6	7.5	0.8 ±0.05		
18×20	3.5	0.7	1.6	7.5	0.8 ±0.1		
18×25	3.5	0.7	1.6	7.5	0.8 ±0.1		
18×31.5	3.5	0.7	1.6	7.5	0.8 ±0.1		
18 × 35	3.5	0.7	1.6	7.5	0.8 ±0.1		



Bent 90° leads for horizontal mounting pinning

Last 3 digits of ordering code: 012



Case size	Dimension	Dimensions (mm)						
$d \times I$ (mm)	C ±0.5	E ±0.5	F ±0.5	a ±0.5	Øb			
16×20	4.0	4.0	12.0	7.5	0.8 ±0.05			
16×25	4.0	4.0	12.0	7.5	0.8 ±0.05			
16×31.5	4.0	4.0	12.0	7.5	0.8 ±0.05			
18×20	4.0	4.0	13.0	7.5	0.8 ±0.1			
18×25	4.0	4.0	13.0	7.5	0.8 ±0.1			
18×31.5	4.0	4.0	13.0	7.5	0.8 ±0.1			
18 imes 35	4.0	4.0	13.0	7.5	0.8 ±0.1			
18×40	4.0	4.0	13.0	7.5	0.8 ±0.1			

Bent leads for diameter 12.5 mm available upon request.



B41851, B43851

Overview of packing units and code numbers for case sizes $5 \times 11 \dots 16 \times 31.5$

								PAPR	
Case size	Stan-	Taped,			Kinked	Cut	Crimped	J leads	Bent 90°
$d \times I$	dard,	Ammo	Ammo pack		leads,	leads,	leads		leads,
	bulk				bulk	bulk			blister
mm	pcs.	pcs.			pcs.	pcs.	pcs.	pcs.	pcs.
5 × 11	2000	2000			-	-	-	-	
6.3×11	2500	2000			-	-	-	-	
8×11.5	1000	1000			-	-	-	-	
10 × 12.5	1000	750	750			1000	-	675	
10×16	100	500	500			1000	-	675	
10×20	500	500			500	500	-	500	
12.5×20	350	500			350	350	-	300	1)
12.5 × 25	250	500			500	500	-	225	1)
12.5 × 30	200	500			175	175	-	180	1)
12.5 × 35	175	-		175	175	-	150	1)	
12.5 × 40	175	-		175	175	-	150	1)	
16×20	250	300	300		200	200	200	200	120
16×25	250	300		200	200	200	200	120	
16×31.5	200	300			250	250	344	344	120
The last three	000	Code	F (mm)	d (mm)	001	002	003	004	012
digits of the		006	3.5	8					
complete		007	2.5	56.3					
ordering code		008	5	512.5					
state the lead configuration		009	7.5	1618					

1) Available upon request



Standard series - 105 °C

Overview of packing units and code numbers for case sizes $18\times 20 \ ... \ 25\times 40$

							PAPR		
Case size	Stan-	Tapec	l,		Kinked	Cut	Crimped	J leads	Bent 90°
$d \times I$	dard,	Ammo	pack		leads,	leads,	leads		leads,
	bulk				bulk	bulk			blister
mm	pcs.	pcs.			pcs.	pcs.	pcs.	pcs.	pcs.
18×20	175	250			175	175	200	200	120
18×25	150	250			150	150	200	200	120
18 imes 31.5	100	250			100	100	150	150	120
18×35	100	-			100	100	150	150	150
18×40	125	-			100	100	120	_	72
20×20	125	-			125	125	200	-	-
20×25	125	-			125	125	200	-	-
20×30	100	-			100	100	120	-	-
20 × 35	100	-			100	100	120	-	-
20×40	100	-			100	100	120	-	-
22×30	80	-			100	100	-	-	-
22 × 35	80	-			100	100	-	-	-
22×40	80	-			100	100	-	-	-
25×40	40	-			100	-	-	-	-
The last three	000	Code	F (mm)	d (mm)	001	002	003	004	012
digits of the		007	2.5	46.3					
complete		800	5	6.312.5					
ordering code		009	7.5	1618					
state the lead									
configuration									



B41851, B43851

Cautions and warnings

Personal safety

The electrolytes used by EPCOS have not only been optimized with a view to the intended application, but also with regard to health and environmental compatibility. They do not contain any solvents that are detrimental to health, e.g. dimethyl formamide (DMF) or dimethyl acetamide (DMAC).

Furthermore, part of the high-voltage electrolytes used by EPCOS are self-extinguishing. They contain flame-retarding substances which will quickly extinguish any flame that may have been ignited.

As far as possible, EPCOS does not use any dangerous chemicals or compounds to produce operating electrolytes. However, in exceptional cases, such materials must be used in order to achieve specific physical and electrical properties because no safe substitute materials are currently known. However, the amount of dangerous materials used in our products has been limited to an absolute minimum. Nevertheless, the following rules should be observed when handling Al electrolytic capacitors:

- Any escaping electrolyte should not come into contact with eyes or skin.
- If electrolyte does come into contact with the skin, wash the affected parts immediately with running water. If the eyes are affected, rinse them for 10 minutes with plenty of water. If symptoms persist, seek medical treatment.
- Avoid breathing in electrolyte vapor or mists. Workplaces and other affected areas should be well ventilated. Clothing that has been contaminated by electrolyte must be changed and rinsed in water.





Standard series - 105 $^{\circ}C$

Product safety

The table below summarize the safety instructions that must be observed without fail. A detailed description can be found in the relevant sections of chapter "General technical information".

Торіс	Safety information	Reference Chapter "General technical information"	
Polarity	Make sure that polar capacitors are connected with the right polarity.	1 "Basic construction of aluminum electrolytic capacitors"	
Reverse voltage	Voltages polarity classes should be prevented by connecting a diode.	3.1.6 "Reverse voltage"	
Upper category temperature	Do not exceed the upper category temperatur.	7.2 "Maximum permissible operating temperature"	
Maintenance	Make periodic inspections of the capacitors. Before the inspection, make sure that the power supply is turned off and carefully discharge the electricity of the capacitors. Do not apply any mechanical stress to the capacitor terminals.	10 "Maintenance"	
Mounting position of screw terminal capacitors	Do not mount the capacitor with the terminals (safety vent) upside down.	11.1. "Mounting positions of capacitors with screw terminals"	
Mounting of single-ended capacitors	The internal structure of single-ended capacitors might be damaged if excessive force is applied to the lead wires. Avoid any compressive, tensile or flexural stress. Do not move the capacitor after soldering to PC board. Do not pick up the PC board by the soldered capacitor. Do not insert the capacitor on the PC board with a hole space different to the lead space specified.	11.4 "Mounting considerations for single-ended capacitors"	
Robustness of terminals	The following maximum tightening torques must not be exceeded when connecting screw terminals: M5: 2 Nm M6: 2.5 Nm	11.3 "Mounting torques"	
Soldering	Do not exceed the specified time or temperature limits during soldering.	11.5 "Soldering"	



B41851, B43851

Торіс	Safety information	Reference Chapter "General technical information"
Soldering, cleaning agents	Do not allow halogenated hydrocarbons to come into contact with aluminum electrolytic capacitors.	11.6 "Cleaning agents"
Passive flammability	Avoid external energy, such as fire or electricity.	8.1 "Passive flammability"
Active flammability	Avoid overload of the capacitors.	8.2 "Active flammability"
		Reference Chapter "Capacitors with screw terminals"
Breakdown strength of insulating sleeves	Do not damage the insulating sleeve, especially when ring clips are used for mounting.	"Screw terminals - accessories"



The following applies to all products named in this publication:

- 1. Some parts of this publication contain statements about the suitability of our products for certain areas of application. These statements are based on our knowledge of typical requirements that are often placed on our products in the areas of application concerned. We nevertheless expressly point out that such statements cannot be regarded as binding statements about the suitability of our products for a particular customer application. As a rule, EPCOS is either unfamiliar with individual customer applications or less familiar with them than the customers themselves. For these reasons, it is always ultimately incumbent on the customer to check and decide whether an EPCOS product with the properties described in the product specification is suitable for use in a particular customer application.
- 2. We also point out that in individual cases, a malfunction of passive electronic components or failure before the end of their usual service life cannot be completely ruled out in the current state of the art, even if they are operated as specified. In customer applications requiring a very high level of operational safety and especially in customer applications in which the malfunction or failure of a passive electronic component could endanger human life or health (e.g. in accident prevention or life-saving systems), it must therefore be ensured by means of suitable design of the customer application or other action taken by the customer (e.g. installation of protective circuitry or redundancy) that no injury or damage is sustained by third parties in the event of malfunction or failure of a passive electronic component.
- 3. The warnings, cautions and product-specific notes must be observed.
- 4. In order to satisfy certain technical requirements, some of the products described in this publication may contain substances subject to restrictions in certain jurisdictions (e.g. because they are classed as "hazardous"). Useful information on this will be found in our Material Data Sheets on the Internet (www.epcos.com/material). Should you have any more detailed questions, please contact our sales offices.
- 5. We constantly strive to improve our products. Consequently, the products described in this publication may change from time to time. The same is true of the corresponding product specifications. Please check therefore to what extent product descriptions and specifications contained in this publication are still applicable before or when you place an order. We also reserve the right to discontinue production and delivery of products. Consequently, we cannot guarantee that all products named in this publication will always be available.
- Unless otherwise agreed in individual contracts, all orders are subject to the current version of the "General Terms of Delivery for Products and Services in the Electrical Industry" published by the German Electrical and Electronics Industry Association (ZVEI).
- 7. The trade names EPCOS, EPCOS-JONES, BAOKE, Alu-X, CeraDiode, CSSP, MLSC, PhaseCap, PhaseMod, SIFERRIT, SIFI, SIKOREL, SilverCap, SIMID, SIOV, SIP5D, SIP5K, UltraCap, WindCap are trademarks registered or pending in Europe and in other countries. Further information will be found on the Internet at www.epcos.com/trademarks.